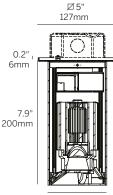
4" ProTools Wall Wash Square Cylinder



Surface mount (SM)

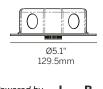


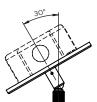
⊠ 3.7" 94.5mm

Suspended cable (SC)

Suspended rigid stem (SR)

Canopy (5" dia, 4" j-box)





Ordering Information											
WG-100SPTWW							SWW	WW			
Model	Mounting	Canopy	Power ²	CRI	ССТ₃	Driver ⁴	Cover	Lens	Housing Finish ⁶	Reflector Finish	Options
WG-100SPTWW	SM SC1 ¹ SC2 ¹ SC3 ¹ SR1 SR2 SR3 SRX	5 X	L M H	92 98	27 30 35 40 WD	RS010 RD010 RSPH RPEQ0 RD2S X⁵	SWW	ww	W (std) B S F	SCW (std) SCB SCS SCF	EM AWNRF

Luminaire

- 4" square ceiling mounted cylinder low brightness wall wash.
- Surface, suspended cable and rigid stem mounting.
- High lumen output and excellent color rendition for all applications. Efficacy up to 100 lumens per watt (delivered).
- UGR < 19 for some configurations to comply with WELL requirements.
- CREE 2 step McAdam LEDs.
- CRI >92+ standard, >98+ available.
- Warm Dim 1800 3000K.
- Long life L70 55,000 hrs based on LM-80 & TM-21 applicable test data.
- Constant current drivers.
- 0-10V, Phase, Lutron, DALI and DMX options available.
- 5 Year warranty.

Mounting

- SM = Surface mounted
- SC1 = Suspended cable 39.4" (1m)¹
- SC2 = Suspended cable 78.7" (2m)¹
 - SC3 = Suspended cable 118.1" (3m)¹
- SR1 = Suspended rigid swivel stem 39.4" (1m)
- SR2 = Suspended rigid swivel stem 78.7" (2m)
- SR3 = Suspended rigid swivel stem 118.1" (3m)
- SRX = Suspended rigid swivel stem (specify to nearest 0.25", 118.1" max.)

Canopy

- 5 = 5" dia. for 4" j-box
- X = No Canopy (surface mount only)

Power²

- L = Low Power, 6.3W @ 350mA
- M = Mid Power, 9W @ 250mA
- H = High Power, 12W @ 350mA
- CRI
- 92 = 92 CRI
- 98 = 98 CRI (n/a for WD)
- ССТ₃
- 27 = 2700K
- 30 = 3000K
- 35 = 3500K
- 40 = 4000K
- WD = Warm Dimming 1800 3000K

Remote Driver⁴

 RS010 = Remote eldoLED 0-10V 1% dimming, 120-277V (22W, 50W or 100W)

inter-lux

- RD010 = Remote eldoLED 0-10V 0.1% dimming, 120-277V (22W, 50Wor 100W)
- RSPH = Remote phase (2-wire) 3% dimming, 120V only (20W)
- RPEQ0 = Remote Lutron Hi-Lume Premier 0.1% EcoSystem dimming, 120-277V (20W)
- RD2S = Remote DALI-2 (DT6) for Static White 0.1% dimming, 120-277V (22W, 50W or 100W)
- X = No Driver⁵

Cover

- SWW = Square Wall Wash
- Beam
- WW = Wall Wash

Housing Finish⁶

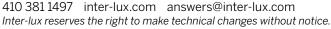
- W = White, RAL 9003 (standard)
- B = Black, RAL 9017
- S = Silver, RAL 9006
- F = Custom finish, specify RAL code

Reflector Finish

- SCW = Silver Chrome with White Baffle, RAL 9003 (standard)
- SCB = Silver Chrome with Black Baffle, RAL 9017
- SCS = Silver Chrome with Silver Baffle, RAL 9006
- SCF = Silver Chrome with Custom finish baffle, specify RAL

Options

- EM = Emergency LED battery backup (remote only)
- AWNRF = Lutron Athena Wireless Node RF (RS010, RD010, RD2S drivers only)
- 1. Suspended cable field adjustable.
- 2. Wattage shown does not include power supplies/drivers.
- 3. See photometric data sheet for delivered lumens.
- 4. See driver information for details.
- Refer to driver information page for driver options that can power multiple fixtures. Ordered separately.
- 6. Fixture, stem and canopy finish match.





Powered by I B L whitegoods



Direct mount

(remote driver)