Xenia Wall Optics – Remote Driver





General: Xenia is a family of slim profile, low glare linear LED recessed and wall fixtures suitable to illuminate outdoor architectural elements such as facades, columns, landscape, and pathway lighting. The recessed version can be installed as a drive-over in-grade or can be mounted into walls and ceilings. The wall version offers several mounting brackets and anti-glare visors to direct light only where needed. Multiple optics, internal Micro-louvers and a PRO version for higher output complete the range.

Fixture Body: Corrosion resistant 6060 Aluminum, Anodized (20 μm).

Trim: Frameless, ideal for continuous runs.

Mounting: Adjustable steel brackets available in different lengths.

Dimensions/Weight: 14.4" (0.99 lbs) – 24.8" (1.54 lbs) – 36.6" (2.21 lbs) – 48.4" (2.87 lbs) –

60.2" (3.53 lbs)

Driver: Remote CV, 120-277V Dimmable 0-10V or Non-Dim.

Wattages: 6.5W (14.4") – 13W (24.8") – 19.5W (36.6") – 26W (48.4") – 32.5W (60.2") **Cable:** Fixture comes with 0.66' of cable (Power cable required, ordered separately).

Safety features: Built-in TCS® (Moisture protection), Over tension and Electrical discharge

protection systems.

IP rating: IP66. Fixture is protected against dust and direct exposure to powerful water jets.

IK rating: IK 10

ETL Certification: ETL, wet location

Optics: Fixed. Available in Narrow Flood – Medium Wide Flood – Extra Wide Flood –

Asymmetric Wall Washer. Anti-glare visors available as accessory.

Color temperatures: 2700K - 3000K - 3500K - 4000K.

Lumen Maintenance: L70 projections tested at Tj 65° C and Ta 25°.

Warranty: 5-year Limited Warranty on fixtures. 1-year Limited Warranty on Remote Drivers.



14.4" (6.5W) 24.8" (13W) 36.6" 19.5W) 48.4" (26W) 60.2" (32.5W)

Delivered Lumens*	14.4"	24.8"	36.6"	48.4"	60.2"
NFL	474	949	1441	1922	2402
MWFL	518	1036	1581	2108	2635
EWFL	564	1129	1716	2288	2861
WW	531	1063	1603	2138	2674
*\/aluge chown for	3000K				

Ordering Information										
XE	W	ОВ								
Product	Mounting/ Frame	Туре	Length	Wattage/Operation	Color Temp	Optic	+	Driver (Required) ¹	Cables ¹	Accesories ¹
XE = Xenia	W = Wall	OB = Open Beam	14 = 14.4"	7 CV = 6.5W / Remote Constant Voltage 24V DC Driver	27 = 2700K 30 = 3000K	NFL = Narrow Flood MWFL = Medium Wide Flood EWFL = Extra Wide Flood WW = Wall Washer		OT96-D010 OT96-JBX	E99216 E89190 E98437 E98149 E89188	(fixing brackets) E98949 E89045 E89046 E89047
			25 = 24.8"	13 CV = 13W / Remote Constant Voltage 24V DC Driver	35 = 3500K 40 = 4000K					
			37 = 36.6"	20 CV = 19.5W / Remote Constant Voltage 24V DC Driver						(Anti-glaring) E98782 (14) E98783 (25) E98784 (37) E98785 (48) E99778 (60)
			48 = 48.4"	26 CV = 26W / Remote Constant Voltage 24V DC Driver						
			60 = 60.2"	33 CV = 32.5W / Remote Constant Voltage 24V DC Driver						

1 See page 2

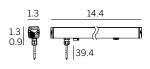




Xenia Wall Optics - Remote Driver



14.4" 6.5W CV



DRIVER OPTIONS (pick one)

Power supply options (remote only)

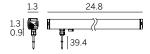
OT96-D010

Osram, 10% 0-10V dim, 96W, 24VDC, 120-277VAC, supplied in a Dry location enclosure

OT96-JBX

Osram, Non-dim, 96W, 24VDC, 120-277VAC, Wet location

24.8" 13W CV



DRIVER OPTIONS (pick one)

Power supply options (remote only)

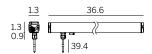
OT96-D010

Osram, 10% 0-10V dim, 96W, 24VDC, 120-277VAC, supplied in a Dry location enclosure

OT96-JBX

Osram, Non-dim 24VDC, 120-277VAC, Wet location

36.6" 19.5W CV



DRIVER OPTIONS (pick one)

Power supply options (remote only)

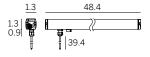
OT96-D010

Osram, 10% 0-10V dim, 96W, 24VDC, 120-277VAC, supplied in a Dry location enclosure

OT96-JBX

Osram, Non-dim 24VDC, 120-277VAC, Wet location

48.4" 26W CV



DRIVER OPTIONS (pick one)

Power supply options (remote only)

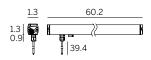
OT96-D010

Osram, 10% 0-10V dim, 96W, 24VDC, 120-277VAC, supplied in a Dry location enclosure

OT96-JBX

Osram, Non-dim 24VDC, 120-277VAC, Wet location

60.2" 32.5W CV



DRIVER OPTIONS (pick one)

Power supply options (remote only)

OT96-D010

Osram, 10% 0-10V dim, 96W, 24VDC, 120-277VAC, supplied in a Dry location enclosure

OT96-JBX

Osram, Non-dim 24VDC, 120-277VAC, Wet location

Cables E99216

59" low volt.
power feed cable
F 4 pin M12

196" low volt. power feed cable F 4 pin M12

E89190

E98437

39" low volt. power extension cable M+F 4 pin M12

E98149

196.9" low volt. power extension cable M+F 4 pin M12

E89188

393.7" low volt. power extension cable M+F 4 pin M12

Accessories

Steel fixing brackets 1.8-2.6" E98949

3.5" E89045 5.9" E89046 11.8" E89047

Anti-glaring accessoy 14.4" E98782 24.8" E98783

E98784

48.4" E98785 60.2" E99778





