Archiline PRO Wall RGBW





General: Archiline is a family of high-output, low glare linear LED in-grade and wall fixtures suitable to illuminate outdoor architectural elements such as facades, columns, landscape, and pathway lighting. The PRO version reaches up to 150', making it perfect for tall buildings and towers. Available in Frameless (Drive-Over), Aluminum or Stainless-Steel frame, with a broad range of optics, from Narrow Spot to Asymmetric Wall Washer and Elliptic. Its unique Dark Light (anti-glare) system provides a must-see quiet illumination, while losing almost no output.

Fixture Body: Corrosion resistant 6060 Aluminum, Anodized (20 µm), Aluminum finish

Trim: Frameless, ideal for continuous runs. Extra clear glass - Tempered

Mounting: 316 Marine Grade Steel adjustable bracket.

Dimensions/Weight: 14" (6.39 lbs) – 20.3" (7.50 lbs) – 40" (13.67 lbs)

Driver: Integral, 120-277V + DMX interface.

RGBW Color Mixing: 14" (6x Quad-Chip powerLEDs) / 20.3" (9x Quad-Chip powerLEDs) /

40" (18x Quad-Chip powerLEDs)

Wattages: 30W (14") – 44W (20.3") – 86W (40")

Cable: Fixture comes with 0.56' of cable (Power cable required, ordered separately).

Safety features: Built-in Aquastop® (Anti-wicking) and TCS® (Over tension and electrical

discharge protection) systems.

IP rating: IP67 for temporary flooding up to 3.28' depth for up to a maximum of 30 mins.

IK rating: IK 10

ETL Certification: ETL, wet location

Optics: Fixed. Available in Narrow Spot – Spot – Flood – Wide Flood – Elliptic. Archiline PRO

 $comes\ with\ Dark\ Light\ (Anti-glare)\ system\ as\ a\ standard\ feature.$

Color temperatures: RGBW with 3000K Warm White – RGBW with 4000K Neutral White.

CRI: 80+

Lumen Maintenance: L70 projections tested at Tj 65° C and Ta 25°.

Warranty: 5-year Limited Warranty on fixtures. 1-year Limited Warranty on Remote Drivers.

1			
		-	
4	-	-	
	-6		

14" (30W) 20.3" (44W) 40" (86W)

Nominal Lumens RGB/RGBW	14"	20.3"	40"		
Red	270	405	702		
Green	522	783	1404		
Blue	84	126	216		
White 3K/4K	474 / 594	711 / 891	1260 / 1566		

Ordering Information										
ARP	W	DL			IDMX					
Product	Mounting/ Frame	Туре	Length	Wattage	Operation	Color Temp	Optic	+	Cables ¹	
ARP = Archiline PRO	W = Wall	DL = DarkLight	14 = 14"	30 = 30W	IDMX = Integral w/DMX interface	R3 = RGBW (3K) R4 = RGBW (4K)	NSP = Narrow Spot SP = Spot		E98660 E98661	
			20 = 20.3"	44 = 44W	W/ B/W/ Circordage	N4 – NGDW (4N)	FL = Flood		E98662 E98663	
			40 = 40"	86 = 86W			MFL = Medium Flood EL = Elliptic/Graze		E98986	

³ See page 2

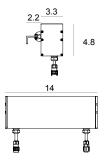




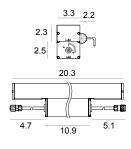
Archiline PRO Wall RGBW



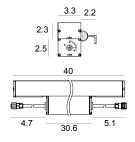
14" 30W IDMX



20.3" 44W IDMX



40" 86W IDMX



Cables power+DMX

E98660

39.4" feed cable all in one power + DMX F 6 pin to bare leads

E98661

196.9" feed cable all in one power + DMX F 6 pin to bare leads

E98662

39.4" extension all in one power + DMX M+F 6 pin

E98663

196.9" extension all in one power + DMX M+F 6 pin

E98986

 $\begin{array}{c} \text{DMX 120}\Omega\\ \text{terminator} \end{array}$



