
# 4" Square Ceiling / Floor Wash



4" square aperture recessed wall fixture with concealed source providing asymmetric illumination for ceiling or floor wash applications.

**Housing** Die-caste aluminum for precision fit and heat dissipation

3/8" bezel trim compatible with installation into walls

Luminaire installed and maintained from the wall side. Maximum wall thickness 5/8"

(4.5" minimum clearance in wall). Spring clip mounting mechanism EZ-Click LED module installation

LED Constant Current, 92+ CRI (standard), 2-Step MacAdam

Low/Mid/High output choices (delivers up to 63 lumens per watt)

2700K, 3000K, 3500K, 4000K

L70 (TM21 Projected 85°C) Static White = 55,400 hours

Optics High angle asymmetrical distribution

**Driver** Remote drivers for all dimming and non-dimming applications

0-10V, Phase, Lutron, and DALI driver options

**Warranty** 5-year Limited (see complete company warranty information)

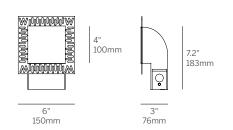
**Certifications** ETL and ETL-C for dry and damp location, CE



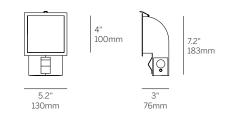
Recessed Plaster Trim



Recessed Bezel Trim



Recessed Plaster Trim (RPT)



Recessed Bezel Trim (RBT)

# 4" Square Ceiling / Floor Wash

Model	Fixation	Power <sup>1</sup>	CRI	CCT <sup>2</sup>	Driver <sup>3</sup>	Finish	Options
WG-100SCFW	RPT RBT	L M H	92	27 30 35 40	RS010 RD010 RSPH RPEQ0 RD2S X	W	EM AWNRF

#### Model

■ WG-100SCFW = 4" Square Ceiling / Floor Wash

### **Fixation**

- RPT = Recessed plaster trim
- RBT = Recessed bezel trim

#### Power<sup>1</sup>

- L = Low power, 8.1W @ 250mA
- M = Mid power, 11.5W @ 350mA
- H = High power, 16.8W @ 500mA

#### CDI

■ 92 = 92 CRI

#### CCT<sup>2</sup>

- 27 = 2700K
- 30 = 3000K
- 35 = 3500K
- 40 = 4000K

#### Driver (Remote)3

- RS010 = Remote eldoLED 0-10V 1% dimming, 120-277V (22W, 50W, 100W)
- RD010 = Remote eldoLED 0-10V 0.1% dimming, 120-277V (22W, 50W or 100W)
- RSPH = Remote phase (2-wire) 3% dimming, 120V only (20W)
- RPEQ0 = Remote Lutron Hi-Lume Premier 0.1% EcoSystem dimming, 120-277V (20W)
- RD2S = Remote DALI-2 for Static White 0.1% dimming, 120-277V (22W, 50W or 100W)
- X = No Driver

#### Finish

■ W = White, 15% gloss, RAL 9003

### Options

- EM = Emergency (remote)
- AWNRF = Lutron Athena Wireless Node RF (RS010, RD010, RD2S drivers only)

Whitegoods reserves the right to change any information without prior notice.

#### Notes

- 1 Wattage shown does not include power supplies/drivers.
- 2 See photometric data sheet for delivered lumens.
- 3 Refer to power supply page for details.





cut-out dimensions 45/8" x 45/8"