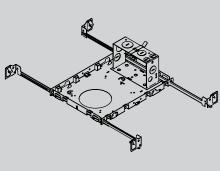
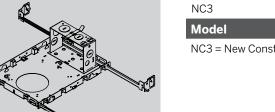
3" ProTools Downlights New Construction Housing

Ø3.3" 85mm

inter-lux





2.7

67 9mm

Ordering Information for housing only

NC3		
Model	Opening	Driver ¹
NC3 = New Construction 3	R S	S S010 SPH PEQ0 RD010 RPEQ0 DALI

NC Housing

- New Construction houisng for accessible ceilings only.
- Galvanized steel construction.
- Integral junction box and driver accessible from adjacent accessible ceiling.
- Supplied with hanger bars that adjust between 13" and 26".

Opening

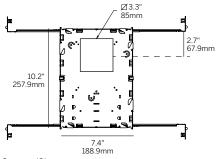
- R = Round
- S = Square/Rectangular

Integral Driver¹

- S = Standard non-dim driver, 120-277V
- S010 = Standard 10% 0-10V dimming, 120-277V
- SPH = Standard 10% Phase Dimming, 120V only (available in low and mid power only)
- PEQ0 = Lutron Hi-lume Premier 0.1% EcoSystem, 120-277V

Remote Driver

- RD010 = EldoLED, 1% 0-10V dimming, 120-277V
- RPEQ0 = Lutron Hi-lume Premier 0.1% EcoSystem, 120-277V
- DALI = EldoLED, 0.1%, DALI dimming (Tunable White), 120-277V
- 1 Integral power supply depends on product selection.



7.4" 188.9mm



10.2 257.9mm

Ľ

Round (R)

