## **AVVENI** PENDANT 18

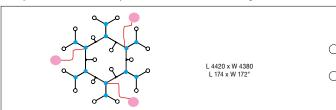


Product-

Aluminum structure with eighteen light heads. Each light head can be taken off and is fully adjustable information: through a magnetic hinge system. Light heads are available as flood or spot versions

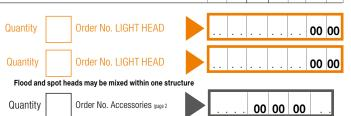
(lenses with 26 and 34 degrees). Cable suspensions are adjustable.

Ulrich Sattler | Michael Schmidt, Code2design Design:



STRUCTUE	RE				S	TRU	CTU	RE				
Туре	L/W mm	L/W inches	LED Watt	weight kg <sup>2</sup> / lbs <sup>2</sup>	Type No.	Finish 1	DIM.	Power Supply Cable	Moun- ting Version			
	L 4420 / W 4380	L 174.0 / W 172.0"	225 W	20.0 / 44.1	1156.	XX.	XX.	XX.	XX.			
Finish 1 Structure	12	14 black	22	Standard	XXXX. XXXX.	12 14	XX.	XX. XX.	XX.		人	
Dimmer	white matte RAL 9003	matte	aluminum polished	Standard	xxxx.			xx.		•	Y	
Cable	power supply cables, silver	106 9" (5000mm)		Standard	xxxx.	~~	vv	70			l	
Gubio	power supply cables, silver	190.9 (300011111)		Standard								
Mounting Version	B •	A			xxxx.	XX.	XX	XX.	<b>0</b> x.			
	Suspension with 3 power supply cables 196.9*	Suspension with 3 steel cables 196			Order No.	STR		70	0.			
	(5000mm) and external power supply units in separate canopies or suspended ceiling	(5000mm) and external power sup unit in suspended ceiling	ply		Order No.	. 011	1001	OTTE				_IGH
LIGHT HEA	.D									Type No.		inish 3

Туре		01	XX.	XX.	XX	XX.	XX	xx
Finish 2 Light head	12 62 (14) Standard	xx.	12	XX.	XX	xx.	xx	xx
outside ring	white matte black aluminum	XX.	62	XX.	XX	XX.	XX	XX
-	RAL 9003 matte polished  Finish 2 must be the same as finish 1	XX.	22	XX.	XX	XX.	XX	XX
Finish 3	Standard	XX.	xx.	60	XX	XX.	XX	xx
Light head	60 silver gold 62 black	XX.	XX.	61	XX	XX.	XX	XX
top cover	anodized gold anodized black anodized	XX.	XX.	62	XX	XX.	XX	xx
LED	Extra warm-white 2700 K	XX.	XX	XX.	27	XX.	XX	xx
CRI >95	(LED) Warm-white 3000 K	XX.	XX	XX.	30	XX.	XX	xx
OH 200	Neutral-white 4000 K	XX.	XX	XX.	40	xx.	XX	xx
Beam Angle	FLOOD 18x12.5 W   1282¹ Lumen Standard	xx.	xx	XX.	xx	99	00	00
	SPOT 26° 12.5 W   1229¹ Lumen	XX.	XX	XX.	XX	26	00	00
	SPOT 34° 12.5 W   1229¹ Lumen	xx.	XX	XX.	XX	34	00	00



Light distribution direct











1/2







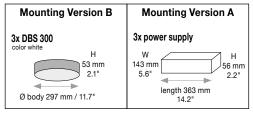
Product-Aluminum structure with eighteen light heads. Each light head can be taken off and is fully adjustable information: through a magnetic hinge system. Light heads are available as flood or spot versions

(lenses with 26 and 34 degrees). Cable suspensions are adjustable.

Ulrich Sattler | Michael Schmidt, Code2design Design:



## MOUNTING VERSION



Input voltage for all external power supply units and canopies is 120-277V

## **ACCESSORIES**



Consisting of a cavity ceiling box with 3.1" (80mm) round metal cover.

Included with 3x mounting version A/B.

200. 00.00.00.12 white





