# inter-lux

## Surface Mount 20 Applications Guide

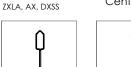
Product Code: WG-20LDL-SM

#### Grid Options

Armstrong™:

USG Donn™:

DX, DXL, CE, DXLA, TVL + AV, DVCC



Prelude XL 15/16" Suprafine 9/16"



Silhouette XL

1/2" Reveal

eline 1/2"



#### **Panel Options**

Square Lay-In

Tegular

Snap-In Metal Pan







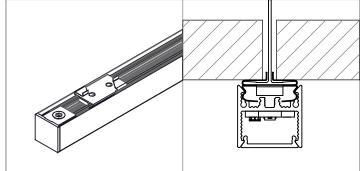
#### Compatibility Table

	Screw Clip (SC)	Magnet (MM)	Square Lay-In Grid Clip (GT9/GT15)	Tegular Grid Clip (GT9T)
Hard Ceiling	Yes	No	No	No
Prelude XL 15/16"	Yes	Yes	Yes	No
Suprafine 9/16"	Yes	Yes	Yes	Yes
Silhouette XL 1/2" Reveal	No	Yes	No	No
Snap-In Metal Pan	No	Yes	No	No

### Mounting Options

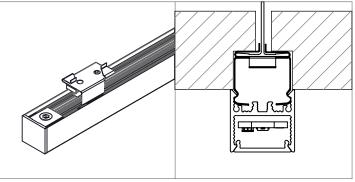
Screw Clip (SC)

Square Lay-In Grid Clip (GT9/GT15)



Magnet (MM)

Tegular Grid Clip (GT9T)



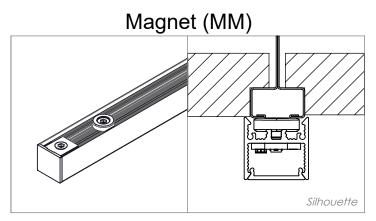
\*THE INFORMATION CONTAINED IN THIS DOCUMENT IS THE SOLE PROPERTY OF Inter-lux, LLC. ANY REPRODUCTION IN PART OR AS A WHOLE WITHOUT THE WRITTEN PERMISSION OF Inter-lux, LLC IS PROHIBITED. \*Inter-lux, LLC, reserves the right to make changes to this product and related materials at any time without prior notice.

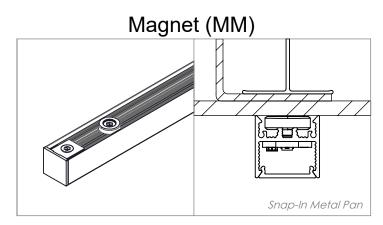


## **Surface Mount 20 Applications Guide**

Product Code: WG-20LDL-SM

#### Mounting Options (Continued)





\*THE INFORMATION CONTAINED IN THIS DOCUMENT IS THE SOLE PROPERTY OF Inter-lux, LLC. ANY REPRODUCTION IN PART OR AS A WHOLE WITHOUT THE WRITTEN PERMISSION OF Inter-lux, LLC IS PROHIBITED. \*Inter-lux, LLC, reserves the right to make changes to this product and related materials at any time without prior notice.